

# Component Spotlight

# Day of Surgery (DOS) Cancellations component

# **About the component:**

This component allows end users to monitor and quantify the number of DOS cancellations and reasons for cancellations - such as patient unfit for surgery, a lack of inpatient beds, etc - to assist with the development of improvement strategies and the tracking of their effectiveness at a specialty-and doctor-level.

**Who it's for:** Elective Surgery Coordinators, Theatre Nurse Unit Managers, Clinical and Department Managers and Directors as well as Service Improvement or Project Officers.

## Where you'll find it:

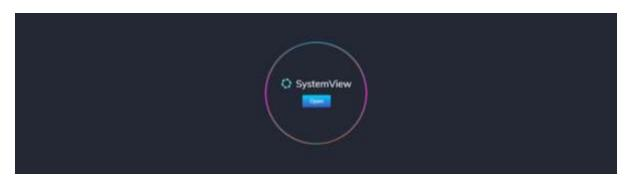
SystemView > Explore > Surgery > Theatre Effectiveness > DOS Cancellations.

#### Data refresh rates:

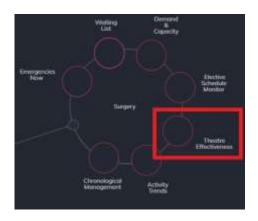
The data within this component updates every morning, trended weekly.

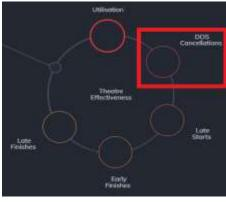
#### Step 1.

Sign in to SystemView using your current hospital credentials and password



# Step 2.





Navigate to
Explore >
Surgery >
Theatre
Effectiveness >
DOS
Cancellations.

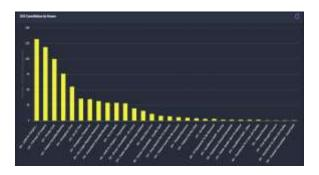


## Step 3.



Apply drop-down filters at the top of the page to refine the data.

#### Step 4.

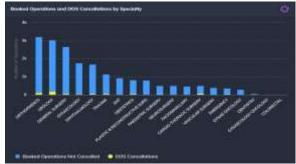


**DOS Cancellations by Reason** chart displays a high-level summary of theatre day of surgery (DOS) cancellations based on cancellation reason.

Select a cancellation reason to analyse the data at trend level.



**Booked Operations and DOS Cancellations Trend by Week** chart displays a high-level summary of the previous 52 weeks booked operations not cancelled and day of surgery (DOS) cancellations per week.



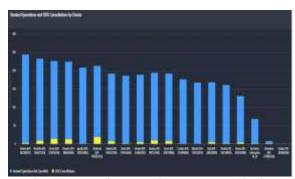
**Booked Operations and DOS Cancellations by Specialty** chart displays a high-level summary of booked operations and day of surgery (DOS) cancellations based on Specialty.

Select a specialty to analyse the data at trend level.





**Booked Operations and DOS Cancellations Trend by Week for Specialty** chart displays a high-level summary of the previous 52 weeks of booked operations and day of surgery (DOS) cancellations based on selected Specialty.



**Booked Operations and DOS Cancellations by Doctor** chart displays a high-level summary of booked operations and day of surgery (DOS) cancellations based on individual doctor allocations.

Select a doctor to generate a further layer of analysis at Doctor level.



**Booked Operations and DOS Cancellations by Date** chart displays a high-level summary of booked operations and day of surgery (DOS) cancellations on a daily basis for the selected doctor.

Select a date (in yellow) to generate a visualisation to compare the planned session timeline with cancellation reasons against actual activity.





**Session Booking Plan, Summary of Sessions and Summary of Session (**tables display when a session is selected from the preceding chart) These tables provide a comprehensive analysis of the planned procedures, actual procedure activity (including timestamps) and summary of the session.